


HOW TO DRAW THE DRAGON



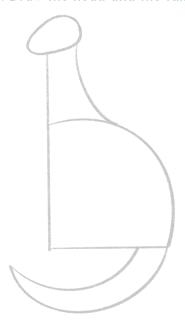


from My Father's Dragon, by Ruth Stiles Gannett with new color paintings by Helena Pérez García

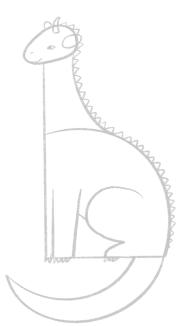
- 1. Draw a quarter of a circle.
- 2. Add two lines for the neck. 3. Draw the head and the tail.







- 4. Draw the legs.
- 5. Add the eye, nose, mouth, horn, ears, hooves, and scales.



6. Draw the stripes and the wings.



